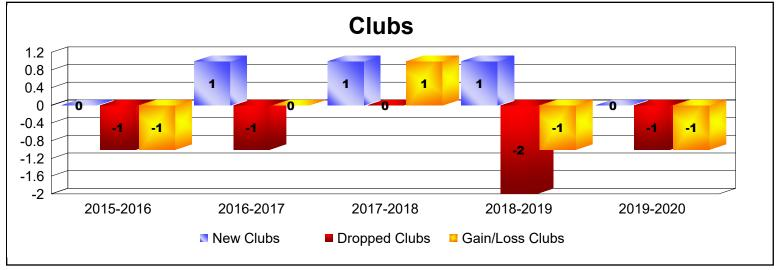
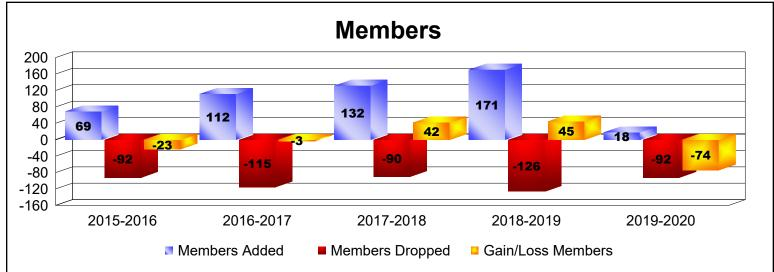
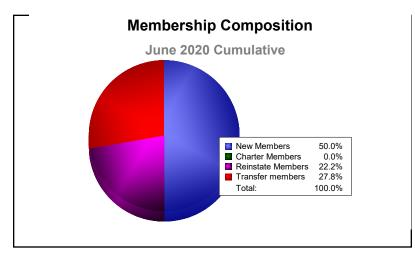
District S 1

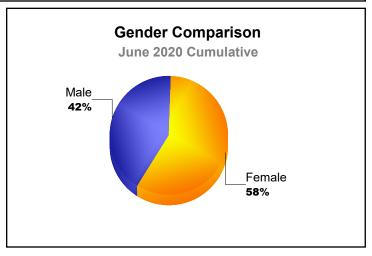
As of June 2020 Cumulative

Year	New Clubs	Dropped Clubs	Gain/ Loss Clubs	New Members	Charter Members	Reinstate Members	Transfer Members	Total Member Added	Total Members Dropped	Gain/ Loss Members
2015-2016	0	-1	-1	63	1	5	0	69	-92	-23
2016-2017	1	-1	0	71	23	16	2	112	-115	-3
2017-2018	1	0	1	92	32	3	5	132	-90	42
2018-2019	1	-2	-1	67	98	2	4	171	-126	45
2019-2020	0	-1	-1	9	0	4	5	18	-92	-74
Average	1	-1	0	60	31	6	3	100	-103	-3









MBR0065 Page 1 of 1 7/7/2020 3:47:02AM